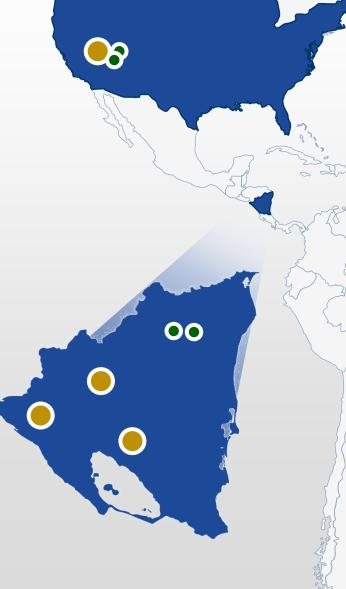


TSX: CXB OTCQX: CXBMF

Calibre Mining

Creating a Growth-Oriented, Americas-Focused, Mid-Tier Gold Producer with a Compelling Value Proposition

July 2022



0

Cautionary Note

Forward-Looking Information

This presentation includes certain "forward-looking information" and "forward-looking statements" (collectively "forward-looking statements") within the meaning of applicable Canadian and United States securities legislation. All statements in this presentation that address events or developments that we expect to occur in the future are forward-looking statements. Forward-looking statements are statements that are not historical facts and are identified by words such as "expect", "plan", "anticipate", "project", "target", "potential", "schedule", "forecast", "budget", "estimate", "intend" or "believe" and similar expressions or their negative connotations, or that events or conditions "will", "would", "may", "could", "should" or "might" occur. Forward-looking statements in this presentation include, but are not limited to: Calibre Mining Corp.'s ("Calibre" or the "Company") expectations toward higher grades mined and processed going forward, increased overall annual production and cash flow in 2023 and 2024 and lower per ounce costs; statements and expectations with respect to production guidance, growth and optimization opportunities, and potential mineral reserve or mineral resource expansion in respect of the Company's opportunities at Volcan and Tranca at the La Libertad Complex; the Company's plans for the La Libertad Complex; the Company's netal price and cut-off grade assumptions; the Company's opportunities at Volcan and Tranca at the La Libertad Complex; the Company's plans for the La Libertad Complex; expectations with respective contributions to production growth. Forward-looking statements necessarily involve assumptions, risks and uncertainties, certain of which are beyond Calibre's control. For a listing of risk factors applicable to the Company, please refer to Calibre's annual information form ("AIF") for the year ended December 31, 2021, and its management discussion and analysis ("MD&A") for the three months ended March 31, 2022, all available on the Company's SEDAR profile at www.sedar.com.

Calibre's forward-looking statements are based on the applicable assumptions and factors management considers reasonable as of the date hereof, based on the information available to management at such time. Such assumptions include, but are not limited to: the Company being able to mine and process higher grades and keep production costs relatively flat going forward; there not being an increase in production costs as a result of any supply chain issues or ongoing COVID-19 restrictions; there being no adverse drop in metal price or cut-off grade at the Company's Nicaraguan properties; the Company's opportunities at Volcan and Tranca at the La Libertad Complex coming to fruition; there being no adverse development or hindrance in the permitting or construction processes at Pavon and EBP and their respective potential and ability to contribute to production growth. Calibre does not assume any obligation to update forward-looking statements if circumstances or management's beliefs, expectations or opinions should change other than as required by applicable securities laws. There can be no assurance that forward-looking statements will prove to be accurate, and actual results, performance or achievements could differ materially from those expressed in, or implied by, these forward-looking statements. Accordingly, undue reliance should not be placed on forward-looking statements.





Building a Growth-Oriented, Americas-Focused Mid-Tier Gold Producer

3 Operations

Diversified Production in the Americas

- Established operations
- ▲ Robust organic growth platforms
- ▲ Significant mine life extension potential

220 - 235 kozs

2022 Consolidated Guidance²

- ▲ Total Cash Costs: \$1,075-\$1,150 per ounce¹
- ▲ All-In Sustaining Cost: \$1,200-\$1,275 per ounce¹

30%

Nicaragua Production Growth: 2020 to 2022

 Grade driven production and cash flow growth in 2023 – 2024 fueled by Pavon Central and Eastern Borosi

\$92.3M

Cash Position (at June 30, 2022)²

- Debt free and unhedged
- Strong operating cash flows



2022 Exploration Programs

- ▲ Nicaragua: \$20 \$22M
 - ▲ 12 drill rigs drilling over 85,000m
- ▲ Nevada: \$18 \$20M
 - ▲ 5 drill rigs drilling over 85,000m

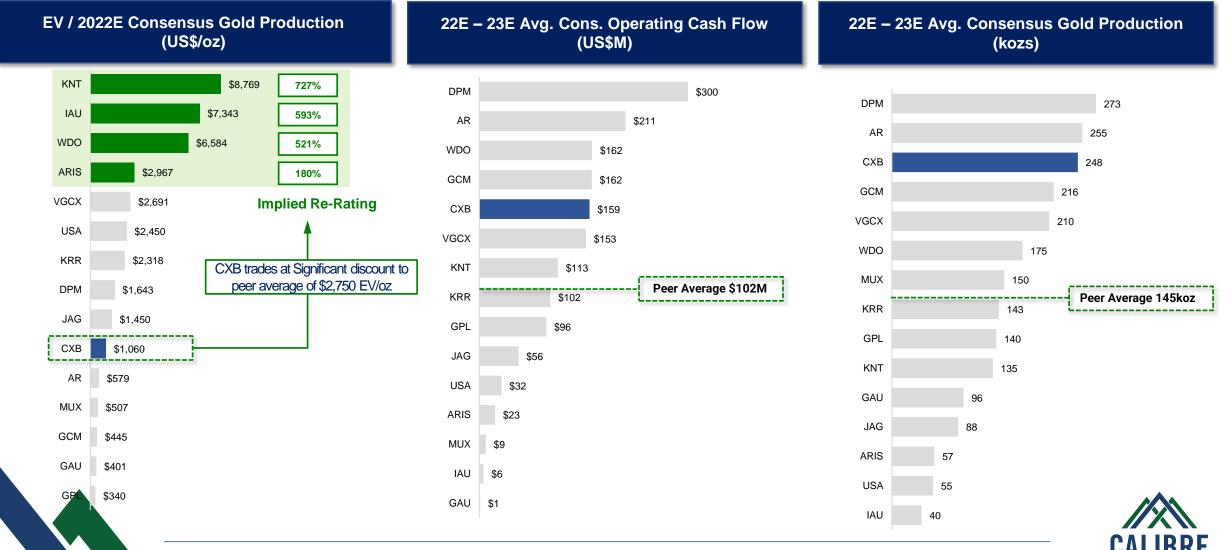
\$5B

Management and Board Track Record

- Value delivered to shareholders prior to Calibre
- ▲ Invested and aligned with shareholders
- ▲ Delivering on commitments



Attractive Value Proposition



4

MINING CORP

Unlocking Value, Building a Future

Unlocked
Value

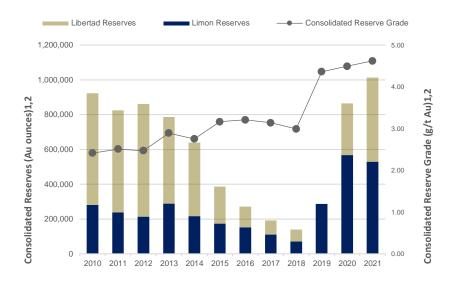
Continued Delivery in Q2 & YTD⁴

Significant Upside



- ▲ Nicaraguan production Increased to 180 190 koz, from 50 70 koz
- Added over 1Moz of Reserves at highest ever grades¹
- ▲ Net Cash Increased to \$92.3M, from \$4M³
- Launched the five-year sustainability strategy
- ▲ Acquired Nevada assets on January 12, 2022
- Q2: Gold Produced 59,723 oz; Nicaragua 48,810 oz & Nevada 10,913 oz
 YTD: Gold produced 111,621
- Cash increased US\$15 million: \$92.3 million or C\$0.27 per share

- Significant discovery and resource expansion potential
 - ▲ 170km, 20 drill rig drilling program underway
 - Continued grade driven production growth
 - ▲ Pavon Central at 6.5 g/t and Eastern Borosi at 6.8 g/t
 - ▲ 2023: 250-275koz
 - ▲ 2024: 275-300koz
 - ▲ 1 million tonnes of additional annual processing capacity in Nicaragua
 - ▲ Potential to double Nevada production with the development of Gold Rock
 - Ability to increase cash while self funding exploration and organic growth
 - Refer to the Calibre press release titled "Calibre Increases Nicaragua Mineral Reserves To In Excess of 1 Million Ounces of Gold", dated February 23, 2022, found on <u>www.sedar.com</u>. Refer also to "Mineral Reserves December 31, 2021" and information under "Disclosure" and "Notes to Mineral Reserve and Resource Sildes" in this presentation, as well as the EL Limon Complex Technical Report, the La Libertad Complex Technical Report, and the New La Libertad Complex Technical Report (each as defined herein), filed, at <u>www.sedar.com</u>. 2. 2010-2019 B2Cold Alf no sedar.com 3. Following the acquisition of the Nicaragua assets and net for deferred deal payments and working capital adjustment. 4. Refer to the Calibre press release dated July 11, 2022 5. Refer to the Calibre March 31, 2022 MD&A



Limon & Libertad Increasing Gold Grade Processed (g/t)^{1,5}

MINING CORP



CALIBRE MINING CORP | TSX:CXB

Nicaragua Operating Platform

Established Operating History

- ▲ Limon and Libertad are prolific mining districts with over 7.7 Mozs of combined gold endowment
- As two independent operations have delivered over 5.5 Mozs of past production
- Calibre continues to deliver quarter over quarter, and has increased gold reserves by over 254%¹

Operating Strategy

- Debottlenecking operations and de-orphaning satellite deposits
- ▲ 2.7 million tonnes of total installed mill capacity, ~70% utilized
- ▲ Excellent infrastructure: highway haulage costs of ~US\$0.11 per tonne-km
- Quick translation from exploration success to production

Platform for Growth

- ▲ Pavon North: "Permit to Plant" in less than <18 months
- ▲ Advancing Eastern Borosi as the next "Mining Spoke", permits anticipated early 2023
- ▲ New discoveries announced: Limon: Atravesada, Panteon, Libertad: Tranca and Volcan
- ▲ Over 85 km of exploration drilling is underway



CALIBRE MINING CORP | TSX:CXB

MINING CO

1. Refer to the Dec 31, 2021 AIF and the Calibre press release titled "Calibre Increases Nicaragua Mineral Reserves To In Excess of 1 Million Ounces of Gold", dated February 23, 2022, found on the Company website at www.calibremining.com and www.sedar.com.

Nicaragua: Resource Expansion and Discovery

- ▲ Focus transitioning to expansion and discovery, from conversion & confidence drilling
- ▲ Multiple new regional concessions granted with numerous targets identified
- ▲ Over 85 km of exploration drilling is underway

Limon

▲ Drilling new targets, including extensions to Limon open pits, Panteon North & Talaveras

Libertad

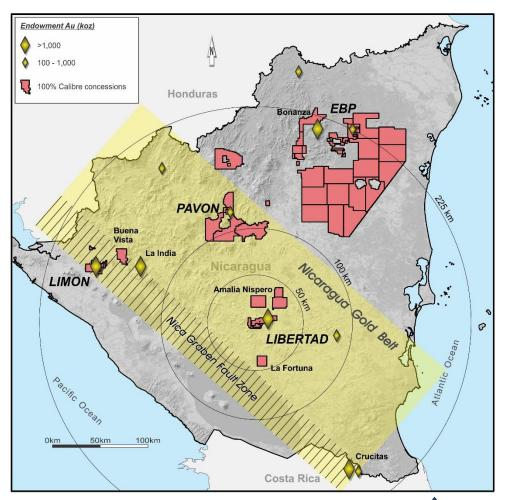
- ▲ Drilling the Amalia target which is located 35km from the Libertad mill
- Drilling at the recently discovered Volcan and Cosmatillo vein systems, located within 10 kms of the Libertad mill

Pavon

▲ Drilling resource expansion at Pavon Central and Pavon South

Eastern Borosi Project (EBP)

- ▲ Resource expansion drilling at Guapinol, Vancouver & Riscos de Oro
- ▲ Discovery drilling at earlier stage targets



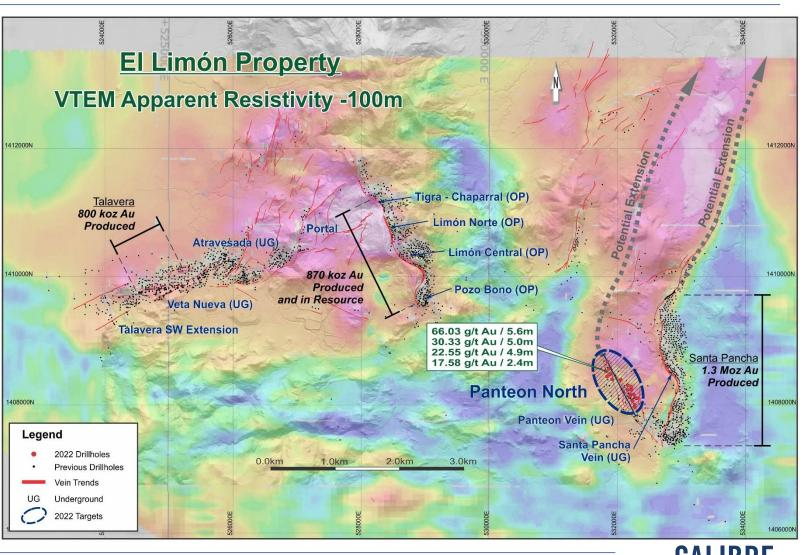


Significant Potential: Limon

Limon

- ▲ Produced >3.5Moz since the early 1940s¹
- ▲ Historically averaged, 4-6 years of reserve life
- ▲ Focus has shifted to expansion and discovery, from conversion and confidence drilling
- ▲ Since Q4, 2019, three new zones have been discovered
- Multiple new targets outlined via numerous layers of science
- ▲ Four rigs in operation focused on new targets including Panteon North² and Talaveras extension

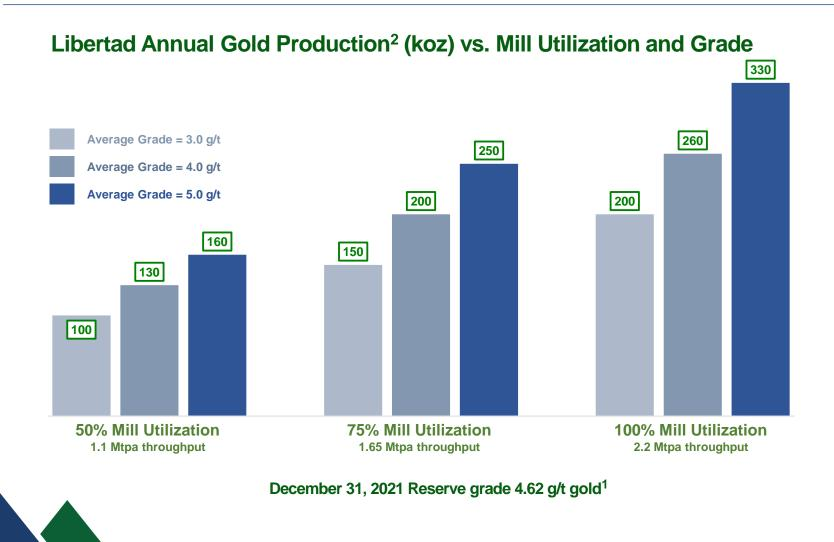
8



Refer to the 2021 Limon NI 43-101 Technical Report
 News Release dated June 27, 2022 available at <u>www.calibremining.com</u> and on SEDAR at <u>www.sedar.com</u>

MINING CORP

Libertad Mill Utilization Opportunity



See Resources and Reserves in the appendix of this presentation
 Assumes an average recovery of 93%

a



Nevada Operating Platform Battle Mountain - Eureka Trend

Nevada: Number 1 Global Mining Jurisdiction¹

- ▲ One of the worlds premier gold exploration, development and mining jurisdictions¹
- ▲ ~73% of US gold production and 5th largest global producer

Pan Gold Mine: Resource Expansion Potential

- ▲ Established operation since 2018 providing a solid production base
- ▲ 2021 and 2022 drill results demonstrate potential to extend mine life⁴
- ▲ Drill program focusing on resource conversion and expansion

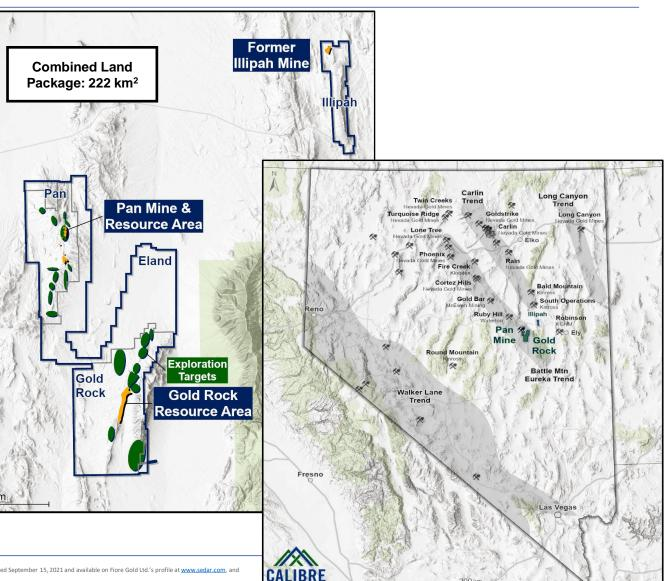
Gold Rock Project: Near-Term Organic Growth

- ▲ Located 13 km from and contiguous to the Pan property
- Potential to leverage existing capability, Federally permitted for development
- ▲ Robust PEA², technical studies underway
 - ▲ AISC \$1,006 per ounce³, 6.5 year mine life, 56 koz average annual production²

Illipah Exploration: Additional Future Growth

10

Prospective 16 km² underexplored property at the southern end of the Carlin Trend



- See https://minerals.nv.gov/ and Fraser Institute 2020 Annual Survey of Mining Company's
 Refer to the NL42 101 Technical Report titled "Amonded Technical Report on the DEA of the Col
- Refer to the NI 43-101 Technical Report titled "Amended Technical Report on the PEA of the Gold Rock Project, Nevada, USA" and dated September 15, 2021 and available on Fiore Gold Ltd.'s profile at <u>www.sedar.com</u>, and information under "Disclosure" and "Notes to Mineral Reserve and Resource Sildes" on sildes 25-29 of this presentation.
- 3. This is a non-GAAP financial measure within the meaning of National Instrument 52-112. Refer to the information under "Disclosure" on slide 30 of this presentation

Organic Growth at the Pan Mine

Significant Exploration Potential Identified across 43km¹ Land Package

Multi-rig, 50,000 metre resource expansion and discovery drill program underway

 adjacent to known resources - Numerous initial results indicate the potential for resource expansion

Pegasus Target¹

- 1.02 g/t over 50.3m, 0.46 g/t over 56.4m, 0.40 g/t over 62.5m, 0.44 g/t over 44.2m, 0.40 g/t over 30.5m, 0.42 g/t over 16.8m, 0.58 g/t over 41.2m, 0.68 g/t over 24.4m.
- ▲ Continuity of Pegasus could lead to significant additions to resources in this area

Dynamite Target¹

▲ 1.29 g/t over 18.3m including 2.17 g/t over 9.1m – suggests the hole remains open along strike; 1.56 g/t over 9.1m including 2.32 g/t over 4.6m and 0.70 g/t over 10.7m – in between known inferred material and below current pit designs.

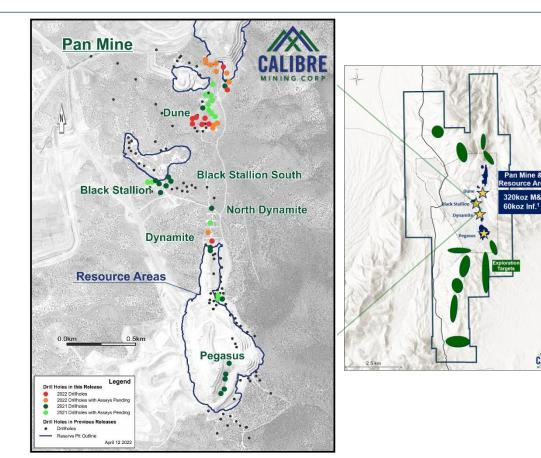
Dune Target¹

▲ 0.95 g/t over 15.2m including 1.33 g/t over 7.6m, 0.45 g/t over 13.7m - drilled at surface between known inferred resources; 0.59 g/t over 4.6m.

Black Stallion Target¹

11

▲ 0.52 g/t over 7.6m and 0.75 g/t over 25.9m – confirms presence of new mineralized breccia bodies.





CALIBRE

Organic Growth at Gold Rock

Significant Exploration Potential Identified, 163km² Land Package

- ▲ Multi-kilometre gold mineralization identified
- ▲ Multi-rig, 35,000 metre resource expansion and discovery drill program underway
- Concurrently advancing technical studies and state permitting

Gold Rock Resource Areas¹

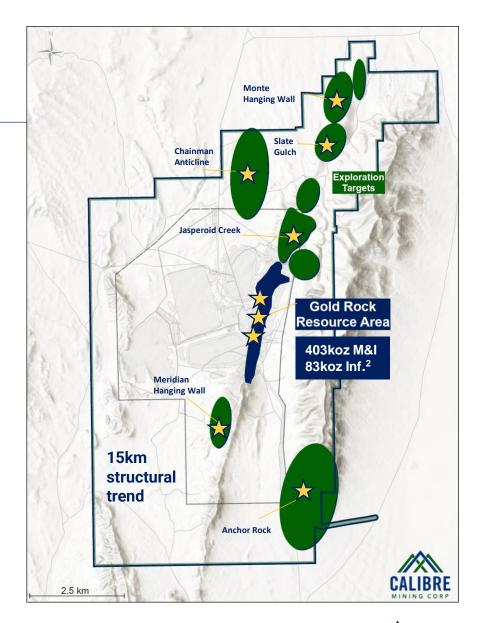
2.85 g/t Au over 24.4m, 2.01 g/t Au over 45.7m, 1.17 g/t Au over 42.7m, 2.17 g/t Au over 48.8m, 0.97 g/t Au over 41.2m and 1.11 g/t Au over 38.1m

Anchor Rock Target¹

0.47 g/t Au over 18.3m, 0.51 g/t Au over 9.1m, 0.41 g/t Au over 51.8m, 0.39 g/t Au over 35.1m, and 0.43 g/t Au over 30.5m

Jasperiod Creek Target¹

▲ 0.61 g/t Au over 38.1m, 0.96 g/t Au over 18.3m, 0.62 g/t Au over 6.1m, and 0.75 g/t Au over 7.6m





- Refer to the drill results previously released by Fiore Gold Ltd. and now available on the Calibre website at www.calibremining.com and www.sedar.com. These press releases include those dated June 4, 2021, March 30, 2021 and November 24, 2020.
 Struct by the 2007 the calibre website at the 2007 to the cal
 - Refer to the NI 43-101 Technical Report titled "Amended Technical Report on the PEA of the Gold Rock Project, Nevada, USA" and dated September 15, 2021 and available on Fiore Gold Ltd.'s profile at <u>www.sedar.com</u>.

Consolidated 2022 Guidance

Description	Consolidated	Nicaragua	Nevada
Gold Production/Sales (ounces)	220,000 - 235,000	180,000 - 190,000	40,000 - 45,000
Total Cash Costs (\$/ounce) ¹	\$1,075 - \$1,150	\$1,000 - \$1,100	\$1,400 - \$1,500
AISC (\$/ounce) ¹	\$1,200 - \$1,275	\$1,100 - \$1,200	\$1,450 - \$1,550
Growth Capital (\$ million)	\$55 - \$60	\$45 - \$50	\$5 - \$10
Exploration Capital (\$ million)	\$40 - \$42	\$20 - \$22	\$18 - \$20

- ▲ Strong operating cash flows to fund re-investment into both Nicaragua and Nevada to grow the asset base and increase annual production
- A Historical Nevada investment limited by operating cash flow from a single asset, resulting in minimal spend on exploration
 - A Pan: Increasing drilling for mine life expansion, catch up on open pit stripping for future production
 - ▲ Gold Rock: Increase exploration drilling, geological and resource modelling, advancing technical studies, state permitting
- Advancing the high-grade Eastern Borosi & Pavon Central projects fueling additional grade driven production and cash flow growth in 2023 2024



13

Golden Eagle Project¹

Significant Optionality at Limited Ongoing Cost

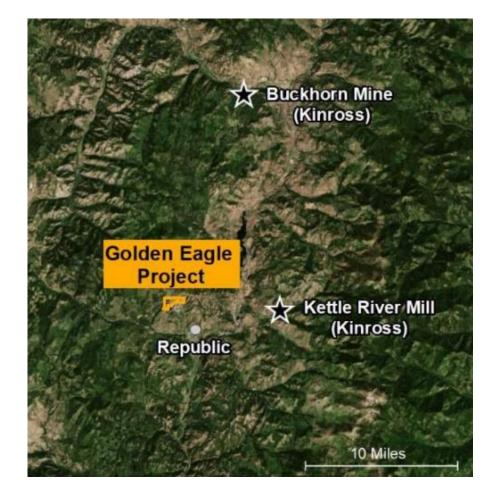
- ▲ Top 10 US gold resource outside the major and intermediate producers
- ▲ Historically mining friendly Republic district with over 4 Mozs of historical production, including Kinross' Buckhorn and Kettle River mines
- ▲ Minimal holding costs
- ▲ Highlight drill results include; DDH 391 ft grading 0.156 oz/ton gold (4.42 g/t Au over 119 m)¹

Regional Development Synergy Potential

14

- ▲ Hecla Mining is advancing economic studies on its adjacent property
- ▲ Kettle River mill is located 10 km away by road and currently on care and maintenance

Golden Eagle Resources ¹	Tonnes (Mt)	Gold Grade (g/t)	Contained (Mozs)
Measured	30.7	1.49	1.5
Indicated	14.7	1.16	0.5
M&I Resources	45.4	1.38	2.0
Inferred	5.4	0.90	0.2





Delivering Sustainable Value for our Shareholders

Delivering on Commitments to all stakeholders

Strong Financial Position

Underexplored & Prospective Land Packages

Growing Production Base in the Americas

- Demonstrated quarter over quarter delivery
- ▲ Increased production year over year; consolidated 2022 production guidance of 220 235 koz
- ▲ Grown Nicaraguan Mineral Reserves to 1 Moz¹, a 254% increase after production depletion, since EoY 2019
- ▲ Strong balance sheet: increased cash to \$92.3M, debt free and unhedged
- Advancing EBP & Pavon Central fueling additional grade driven production and cash flow growth in 2023 & 2024
- Multiple near-mine, high impact exploration targets to support reserve and mine life expansion at every mine
- ▲ Over 1 million tonnes of excess annual processing capacity at Libertad
- ▲ 5 fold increase in drilling at Pan (50 km) to grow mineral resources and extend mine life
- A Advancing technical studies and drilling at Gold Rock to potentially double annual production in Nevada
- Strong cash flow from operations to self fund exploration and organic growth



El Limon Mine

15







 Refer to the Calibre press release titled "Calibre Increases Nicaragua Mineral Reserves To In Excess of 1 Million Ounces of Gold", dated February 23, 2022, found on <u>www.sedar.com</u>. Refer also to "Mineral Reserves – December 31, 2021" and information under "Disclosure" and "Notes to Mineral Reserve and Resource Slides" in this presentation, as well as the El Limon Complex Technical Report, the La Libertad Complex Technical Report and the New La Libertad Complex Technical Report (each as defined herein), filed at www.sedar.com.

CALIBRE MINING CORP | TSX:CXB



TSX: CXB OTCQX: CXBMF

Appendix

Q1 2022 Financial Results

\$19 \$90 \$78 \$80 \$73 \$66 \$70 \$77 \$58 \$60 \$50 \$40 \$27 \$30 \$24 \$22 \$21 \$17 \$20 \$10 \$0 Q1 2021 Q2 2021 Q3 2021 Q4 2021 Q1 2022 Ending cash balance Investment activities

	Q1 2022	Q4 2021	Q1 2021
Gold Produced (oz)	51,898	49,218	45,452
Gold Sold <i>(oz)</i>	52,487	49,207	45,882
\$'000s except per ounce and per share amounts			
Revenue	99,565	\$88,109	\$82,034
Depreciation	12,404	14,300	7,141
Net income	11,701	\$13,012	\$16,645
Net income per share (basic)	0.03	\$0.04	\$0.05
Adjusted Net income ²	16,441		
Adjusted Net income per share (basic) ²	0.04		_
Cash from operating activities (pre-working capital)	26,791	\$30,493	\$28,031
Average Realized Gold Price (\$/oz) ¹	\$1,897	\$1,791	\$1,788
Total Cash Costs (\$/oz) ¹	\$1,060	\$1,026	\$979
AISC $(\frac{s}{oz})^1$	\$1,199	\$1,139	\$1,095

Increasing Cash While Investing in Growth

17

- ▲ Fiore one time cash transaction costs of \$19 million (includes \$8 million deal cash component)
- ▲ Strong operating cash flows (\$0.04 per share) to fund re-investment into mine development and exploration for growth
- ▲ Initial Nevada cost savings and synergies (diesel, drilling, management payroll, insurance, IT, other)



This is a non-IFRS financial measure within the meaning of National Instrument 52-112. Refer to the information under "Disclosure" in this presentation.
 Refer to Note 2 "Adjusted Net Income" in the Q1 2022 press release dated May 3, 2022.

Board of Directors



Blayne Johnson Chairman

- >30 years experience in capital markets
- Part of the resource team who created >\$5B in value for shareholders

18

• Founder, EVP of Newmarket Gold



Darren Hall President & CEO, Director

- >35 years experience in mining industry
- Previously, COO of Newmarket Gold and Kirkland Lake Gold, prior to that held varying roles with Newmont Mining



Douglas Forster Lead Director

- >35 years experience in mining and capital markets
- Founder, president & CEO of Newmarket Gold



Douglas Hurst Director

- >34 years of mining and capital markets experience
- Founding executive of International Royalty Corp.
- Chairman Northern Empire



Raymond Threlkeld Director • >32 years experience in mining industry • Ex-President and CEO of Rainy River





Audra Walsh P. Eng. Director

Professional engineer with >20 years experience in mining sector
CEO of Minas de Aguas Tenidas S.A.U.



Edward Farrauto Director

• 28 years experience as a senior financial officer encompassing financial and regulatory compliance and public company management



Randall Chatwin Director

- >15 years experience in the mining industry
- VP Associate General Counsel of B2 Gold

CALIBRE MINING CORP | TSX:CXB



Mike Vint Director

- Extensive experience in mine operations, construction, finance and M&A
- Associate director of mining with Endeavour Financial



 Farrauto

 ector

 ce as a senior

 compassing financial

Senior Management



Darren Hall President & CEO, Director • >35 years experience in mining industry • Previously, COO of Newmarket Gold and Kirkland Lake Gold, prior to that held varying senior roles with Newmont Mining



David Splett, CPA Senior VP & CFO • >30 years international experience in resource

- industry
- Previously, CFO of Elevation Gold and Goldcorp, Latin America



Ryan King Senior VP IR & Corporate Development

- >15 years experience in the mining sector and capital markets
- Previously with Newmarket Gold and Terrane
 Metals



Tom Gallo Senior VP Growth

- Previously, VP equity research with Canaccord Genuity
- Worked as a geologist with St. Andrews Goldfields



Jason Gregg VP Human Capital • >20 years experience as an HR professional • Previously, EVP, HR for Alio Gold and Newmarket Gold



Petri Salopera VP Sustainability

- > 20 years field experience in Latin America
- Previously held senior executive positions at Goldcorp, Rio Tinto, BHP and Newcrest Mining



David Hendriks VP Nicaraguan Operations

- >25 years experience in operations and project management in the mining industry
- Previously held senior positions at Kinross Gold and Barrick



Andy Britton VP Nevada Operations

- >30 years experience in mining sector
- Previously with Midway Gold to advance the Pan mine, Quadra-FNX, BHP Nevada Mining and RTZ



CALIBRE MINING CORP | TSX:CXB

Nicaragua Sustainability and Social License

The Right Way, The Safe Way, Everyday



ECONOMIC VALUE ADDED

- Distributed US\$285.9M in total economic value to host country
- US\$50M procurement spent on 290 national suppliers, all screened using environmental and social criteria



OUR GOVERNANCE

- Updated Corporate Governance Policies and Procedures Manual
- Zero instances of non-compliance with laws & regulations; no fraud, corruption or bribery



OUR WORKPLACE

- 29% female representation in management
- 1,193 full time employees, 96% nationals, out of which 81% are local



ORGANIZATIONAL HEALTH AND SAFETY

- 100% of employees & contractors are covered by our H&S management system
- 100% of workforce provided with social security, ensuring coverage of health services
- Implementation of our 18-month H&S plan

20



SOCIAL ACCEPTANCE

- Conducted 3 public consultations, all resulting in project approval
- Created department for ASM mining mgmt.
- US\$5.5M spent on infrastructure investments and services supported



OUR ENVIRONMENT

- Zero notices of violations, fines, sanctions or high-risk reportable environmental incident
- Established multi-stakeholder partnership for water conservation
- · Biodiversity management plans in place



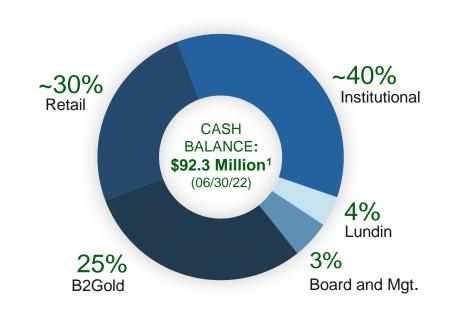
Capital Structure

Basic Shares Outstanding	Μ	444.0
Options	Μ	31.0
Warrants	Μ	9.2
Restricted Share Units	Μ	4.5
Performance Share Units	Μ	1.4
Fully Diluted Shares Outstanding	(M)	490.1
Basic Market Capitalization ¹	(US\$M)	\$290.0
Fully Diluted Market Capitalization	(US\$M)	\$340.0
Total Cash Balance ¹	(US\$M)	\$92.3

▲ Debt free and unhedged

▲ Generating strong cash flows

21



Last Three-Month Average Daily Volume:

~2,500,000 shares



1. At March 31, 2022 and Market Capitalization at May 4, 2022.

CALIBRE MINING CORP | TSX:CXB

Mineral Reserves – December 31, 2021

Mineral Reserves at Limon and Libert	ad Category	Tonnage	Grade	Grade	Contained Au	Contained Ag
Complexes – December 31, 2021 ^{1,2,3}	3,4	(kt)	(g/t Au)	(g/t Ag)	(koz)	(koz)
Limon UG	Probable	719	5.49	7.7	127	178
Limon OP	Probable	2,800	4.30	1.6	387	141
Limon Stockpile	Probable	159	2.86	0.0	15	0
Sub-total Limon	Probable	3,678	4.47	2.7	529	320
Libertad UG	Probable	428	3.98	13.97	55	188
Eastern Borosi UG	Probable	625	4.97	82.2	100	1,652
Libertad OP Sources	Probable	528	2.53	21.2	43	360
Pavon OP	Probable	1,015	5.07	8.5	165	278
Eastern Borosi OP	Probable	538	6.87	9.9	119	172
Sub-total Libertad	Probable	3,174	4.81	26.3	484	2,650
Total Mineral Reserves	Probable	6,852	4.62	13.6	1,013	2,970
Mineral Reserves USA Effective date June 30, 20208	Category	Tonnes (kt)	Grade (g/t Au)	Grade (g/t Ag)	Contained Au (koz)	Contained Ag (koz)
	Proven	6,720	0.45		97	
Pan	Probable (stockpiles)	8,125	0.36	-	93	-
Ρ	robable (leach pad Inventor	y)			27	
Total Mineral Reserves USA	Proven & Probable	14,844	0.40		217	



1, 2, 3, 4. 8. Refer to the Notes in the Disclosure section of this presentation found on slides 26 and 27

22

CALIBRE MINING CORP | TSX:CXB

M&I Mineral Resources

Indicated Resources at Limon and Libertad Comple		Tonnage	Grade	Grade	Contained Au	Contained Ag
Inclusive of Reserves – December 31, 2021 ^{1,5,6,7}		(kt)	(g/t Au)	(g/t Ag)	(koz)	(koz)
Limon UG	Indicated	1,668	5.58	5.6	300	312
Limon OP	Indicated	4,411	4.21	1.7	597	237
Limon Stockpile	Indicated	159	2.86	-	15	-
Tailings	Indicated	7,329	1.12	-	263	-
Sub-total Limon	Indicated	13,567	2.69	1.2	1,175	549
Libertad UG	Indicated	437	5.08	17.6	71	248
Eastern Borosi UG	Indicated	535	7.40	144.2	127	2,481
Libertad OP Sources	Indicated	1,529	2.25	15.2	111	739
Pavon OP	Indicated	1,163	5.05	8.8	189	328
Eastern Borosi OP	Indicated	415	9.84	14.0	131	189
Libertad & Pavon Stockpiles	Indicated	39	1.96	-	2	-
Sub-total Libertad	Indicated	4,118	4.77	30.1	631	3,985
Total Mineral Resources	Indicated	17,685	3.18	8.0	1,806	4,534
Mineral Resources USA Effective date Dec 31, 2021 for Pan and Mar 31, 2020 for Gold Rock and Golden Eagle ⁹	Category	Tonnes (kt)	Grade (g/t Au)	Grade (g/t Ag)	Contained Au (koz)	Contained Ag (koz)
Pan	Measured	6,737	0.51	-	111	-
	Indicated	14,847	0.44		209	
Pan Total	Measured & Indicated	21,584	0.46		320	
Gold Rock	Indicated	18,996	0.66	-	403	-
Golden Eagle	Indicated	45,426	1.38	3.15	2,018	9,399



23

Inferred Mineral Resources

Inferred Mineral Resources at Limon and Libertad	Category	Tonnage	Grade	Grade	Contained Au	Contained Ag
Complexes – December 31, 2021 ^{1,5,6,7}		(kt)	(g/t Au)	(g/t Ag)	(koz)	(koz)
imon UG	Inferred	873	4.62	4.1	129	113
imon OP	Inferred	493	3.04	0.8	48	12
Sub-total Limon	Inferred	1,366	4.05	2.9	177	125
ibertad UG	Inferred	1,489	5.21	9.7	249	465
astern Borosi UG	Inferred	1,503	8.21	60.9	175	6,874
ibertad OP Sources	Inferred	1,275	2.78	3.4	113	137
Pavon OP	Inferred	764	3.50	7.0	86	171
astern Borosi OP	Inferred	1,297	2.47	16.1	103	653
Sub-total Libertad	Inferred	6,327	3.57	40.9	726	8,300
Total Mineral Resources	Inferred	7,693	3.66	34.2	903	8,425
Inferred Mineral Resources USA Effective date Dec 31, 2021 for Pan, and Mar 31, 2020 for Gold Rock and Golden Eagle ⁹	Category	Tonnes (kt)	Grade (g/t Au)	Grade (g/t Ag)	Containg Au (koz)	Contained Ag (koz)
Pan	Inferred	3,278	0.58	-	60	-
Gold Rock	Inferred	3,027	0.87	-	84	-
Golden Eagle	Inferred	5,370	0.90	4.43	155	765
Total Mineral Resources USA	Inferred	11,777	0.79	2.02	300	765

Cerro Aeropuerto and Primavera - Inferred Mineral Resources	Category	Tonnes (kt)	Gold (koz)	Silver (koz)	Copper (MIb)	Gold (g/t Au)	Silver (g/t Ag)	Copper (%)
Cerro Aeropuerto	Inferred	6,052	708	3,145	-	3.64	16.16	-
Primavera	Inferred	44,974	782	1,661	218	0.54	1.15	0.22



Qualified Persons & Technical Disclaimers for the December 31, 2021 Nicaraguan Mineral Reserves and Resources

A new technical report on the La Libertad Complex (the "New La Libertad Complex Technical Report") has been filed on sedar effective Dec 31, 2021 prepared by SLR in accordance with NI 43-101. The technical report will include the EBP results as well as details regarding the updated mineral reserve and resource estimates presented herein. Readers are encouraged to read the New La Libertad Complex Technical Report in its entirety, including all qualifications, assumptions and exclusions that relate to the Mineral Resources and Mineral Reserves. The New La Libertad Complex Technical Report is intended to be read as a whole, and sections should not be read or relied upon out of context.

Additional information with respect to the updated mineral reserves and resources for the El Limon Complex reported herein has been derived from the technical report titled "Technical Report on the El Limon Complex, Leon and Chinandego Departments, Nicaragua – Report for NI 43-101" dated March 30, 2021 with an effective date of December 31, 2020 (the "El Limon Complex Technical Report"). Readers are encouraged to read the El Limon Complex Technical Report in entirety, including all qualifications, assumptions and exclusions that relate to the Mineral Reserves and Mineral Resources. The El Limon Complex Technical Report is intended to be read as a whole, and sections should not be read or relied upon out of context.

Additional information regarding Pan Mine was derived from the technical report titled, "Updated Technical Report on Resources and Reserves, Pan Gold Project, White Pine County, Nevada", prepared for Fiore Gold Ltd. as amended on September 8, 2021 and with an effective date of December 23, 2020. The Pan Mine Technical Report can be accessed from our website at <u>www.calibremining.com</u>

Please reference December 31, 2021 Annual Information Form filed on www.sedar.com and www.calibremining.com for updated details pertaining to all mineral resources and mineral reserves

Please also see the notes to each table on the next slides.

25

Unless otherwise indicated, Darren Hall, MAusIMM, President & Chief Executive Officer, Calibre Mining Corp. has reviewed and approved the scientific and technical information in this presentation, and is a Qualified Person as set out under NI 43-101.





Notes to Mineral Reserve and Resource Slides

Note 1 - See the December 31, 2021 AIF, the El Limon Complex Technical Report, the La Libertad Complex Technical filed on www.sedar.com

Note 2 - Limon Complex Mineral Reserve Notes

- 1. CIM (2014) definitions were followed for Mineral Reserves and rounded and reported in dry tonnes.
- 2. Underground Mineral Reserves are estimated at fully costed and incremental cut-off grades of 3.01 g/t, respectively, for Santa Pancha 1; 2.90 g/t Au, respectively, for Panteon; and 2.13 g/t Au, respectively, for Veta Nueva, and 2.30 g/t Au for Atravesada.
- 3. Open pit Mineral Reserves are estimated at a cut-off grade of 1.11g/t Au for Limon Norte, 1.05g/t Au for Limon Central, 1.07g/t Au for Pozo Bono/Limon Sur, 1.10g/t Au for Tigra, and incorporate estimates of dilution and mining losses.
- 4. Mineral Reserves are estimated using an average long-term gold price of US\$1,500 per ounce.
- 5. Minimum mining widths of 4 m and 3 m and 1.5m, and 2m were used for SP1, and Veta Nueva, and Panteon, and Atravesada respectively.
- 6. Bulk density varies between 2.30 t/m³ and 2.41 t/m³ for all open pit Mineral Reserves; Bulk density varies between 2.47 t/m³ to 2.50 t/m³ for all underground Mineral Reserves.
- 7. A mining extraction factor of 95% was applied to the underground stopes. Where required a pillar factor was also applied for sill or crown pillar. A 100% extraction factor was assumed for development.

Note 3 - Libertad Complex Mineral Reserve Notes

- 1. CIM (2014) definitions were followed for Mineral Reserves and rounded and reported in dry tonnes.
- 2. Underground Mineral Reserves for Jabali West are estimated at fully costed and incremental cut-off grades of 2.75 g/t Au and 1.95 g/t Au, respectively.
- 3. Open pit Mineral Reserves are estimated at a cut-off grade of 1.27 g/t Au for Pavon Norte and Pavon Central, and incorporate estimates of dilution and mining losses.
- 4. Open pit Mineral Reserves are estimated at a cut-off grade of 0.74g/t AU for Rosario, and incorporate estimates of dilution and mining losses.
- 5. Open pit Mineral Reserves are estimated at a cut-off grade of 0.79 g/t Au for Jabali Antena, and incorporate estimates of dilution and mining losses.
- 6. Mineral Reserves are estimated using an average long-term gold price of US\$1,500 per ounce.
- 7. A minimum mining width of 1.5 m was used for underground Libertad Mineral Reserves and a dilution skin of 0.5 m was added to the hanging wall and footwall respectively (total 1.0 m).
- 8. Open pit and underground bulk density varies from 1.70 t/m³ to 2.64 t/m³; underground backfill density is 1.00 t/m³.
- 9. A mining extraction factor of 95% was applied to the underground stopes. Where required a pillar factor was also applied for sill or crown pillar. A 100% extraction factor was assumed for development.

Note 4 – Eastern Borosi Mineral Reserve Notes

- 1. CIM (2014) definitions were followed for Mineral Reserves and rounded and reported in dry tonnes.
- 2. Open pit Mineral Reserves for Guapinol/Vancouver are mined tonnes and diluted grade; the reference point is the mill feed at the primary crusher.
- 3. Open pit Mineral Reserves are reported at a cut-off grade of 1.81 g/t Au.
- 4. Open pit Mineral Reserve cut-off grade assumes Au of US\$1,500/oz and Ag US\$26/oz; 99.95% payable gold and 99.25% payable silver with a royalty of US\$28/oz; selling cost are US\$4.38/oz including offsite costs (refining and transport); and uses an 92.5% metallurgical recovery for Au and 60% for Ag. The cut off-grade covers processing costs of US\$20.27/t, hauling costs of US\$20.27/t, hauling costs of US\$20.27/t, tailings facility costs of US\$1.66/t.
- 5. Underground Mineral Reserves for Riscos del Oro are estimated at a cut-off grade of 3.41 g/t Au
- 6. Underground Mineral Reserves are estimated using an average long-term gold price of US\$1,500 per ounce and a US\$/C\$ exchange rate of \$0.80.
- 7. A minimum mining width of 2 m was used for Riscos del Oro.

Note 5 – Limon Mineral Resource Notes

- 1. Effective dates are December 31, 2021 for all El Limon deposits.
- 2. CIM (2014) definitions were followed for Mineral Resources and numbers may not add up due to rounding.
- 3. A cut-off grade of 1.00 g/t Au is used for Limon OP, 2.19 g/t for Limon UG, 2.82 g/t for SP1 UG, 2.82 g/t for SP2 UG, 2.00 g/t for Veta Nueva UG, 2.72 g/t for Panteon UG, 0.00 g/t for Tailings, and 2.15 g/t for Atravesada UG.
- 4. Reporting shapes were used for reporting Limon UG, SP1 UG, Veta Nueva UG, Panteon UG, and Atravesada UG.
- 5. Mineral Resources are estimated using a long-term gold price of US\$1,600/oz Au in all deposits except SP2 UG where a long-term gold price of US\$1,500 was used.
- 6. Bulk density varies between 2.30 t/m³ and 2.50 t/m³.
- 7. Mineral Resources that are not Mineral Reserves do not have demonstrated economic viability.
- 8. Mineral Resources are inclusive of Mineral Reserves.



Notes to Mineral Reserve and Resource Slides

Note 6 – Libertad Mineral Resource Notes

- 1. Effective dates are December 31, 2021 for all La Libertad deposits except San Antonio OP, with an effective date of August 30, 2020.
- 2. CIM (2014) definitions were followed for Mineral Resources.
- 3. A cut-off grade of 0.74 g/t Au is used for Jabali Antena OP, 0.69 g/t for Rosario OP, 0.68 g/t for Socorro OP and San Antonio OP, 2.90 g/t for San Juan UG, San Diego UG and Mojon UG, and 2.58 g/t for Jabali West UG, 2.84 g/t for Jabali East UG, 1.19 g/t Au for Pavon Norte and Pavon Central, and 1.17 g/t Au for Pavon Sur.
- 4. Reporting shapes were used for reporting Jabali West UG.
- 5. Mineral Resources are estimated using a long-term gold price of US\$1,600/oz Au in all deposits except Pavón Sur, estimated using a long-term gold price of US\$1,400/oz Au.
- 6. Bulk density varies between 1.70 t/m3 and 2.64 t/m3.
- 7. Mineral Resources that are not Mineral Reserves do not have demonstrated economic viability.
- 8. Mineral Resources are inclusive of Mineral Reserves.
- 9. Numbers may not add up due to rounding.

Note 7 – Eastern Borosi Mineral Resource Notes

- 1. CIM (2014) definitions were followed for Mineral Resources and Numbers may not add due to rounding.
- 2. A cut-off grade of 2.0 g/t AuEq is used for Blag UG and East Dome UG, 3.21 g/t Au for Riscos UG, 3.59 g/t Au for Guapinol and Vancouver, 1.70 g/t Au for Guapinol and Vancouver OP, and 0.42 g/t Au for La Luna OP.
- 3. Gold equivalent values were calculated using the formula: AuEq (g/t) = Au (g/t) + Ag (g/t) / (101.8)
- 4. Mineral Resources for Blag UG, East Dome UG and La Luna OP are estimated using a long-term gold price of US\$1,500 per ounce of gold, US\$23 per ounce of silver.
- 5. Mineral Resources for Riscos UG and Guapinol and Vancouver (OP and UG) are estimated using a long-term gold price of US\$1,600 per ounce of gold.
- 6. A minimum mining width of 2.4 m was used for underground and 3 m for open pit.
- 7. Bulk density is 2.65 t/m3 for Blag, East Dome, and La Luna, between 2.30 t/m3 and 2.71 t/m3 for Riscos, and between 2.05 t/m3 and 2.60 t/m3 for Guapinol and Vancouver.

Note 8 – Pan Mine Mineral Reserve Notes

- 1. Mineral Reserves stated in the table above are contained within an engineered pit design following the US\$1,575/oz Au sales price Lerchs-Grossmann pit. Date of topography is June 30, 2020; In the table above and subsequent text, the abbreviation "st" denotes US short tons;
- 2. Mineral Reserves are stated in terms of delivered tons and grade before process recovery. The exception is leach pad inventory, which is stated in terms of recoverable Au ounces; allowances for external dilution are applied.
- 3. Costs used include an ore mining cost of US\$2.09/st, a waste mining cost of \$1.97/st, an ore processing and G&A cost of US\$3.13/st;
- 4. Mineral Reserves for Argillic (soft) ore are based upon a minimum 0.003 oz/st Au internal cut off grade ("CoG"), using a US\$1,575/oz Au sales price and a Au Recovery of 80%;
- 5. Mineral Reserves for Silicic (hard) ore are based upon a minimum 0.004 oz/st Au Internal CoG, using a US\$1,575/oz Au sales price and a Au Recovery of 60%;
- 6. Mineral Reserves stated above are contained within and are not additional to the Mineral Resource, the exception being stockpile and leach pad inventory; and, Numbers in the table have been rounded to reflect the accuracy of the estimate and may not sum due to rounding.

Note 9 - Pan Mine Mineral Resource Notes

- 1. Mineral Resources are not Mineral Reserves and do not have demonstrated economic viability. There is no certainty that any part of the Mineral Resources estimated will be converted into Mineral Reserves;
- 2. The preliminary economic assessment for Gold Rock is preliminary in nature and includes Inferred Mineral Resources that are too speculative geologically to have the economic considerations applied to them that would enable them to be categorized as Mineral Reserves, and there is no certainty that the preliminary economic assessment will be realized:
- 3. In the table above and subsequent text, the abbreviation "st" denotes US short tons:
- 4. Mineral resources stated as contained within a constrained pit shell; pit optimization was based on an assumed gold price of US\$1,700/oz, Silicic (hard) ore recoveries of 60% for Au and an Argillic (soft) ore recovery of 80% for Au, an ore mining cost of US\$2.09/st, a waste mining cost of \$1.97/st, an ore processing and G&A cost of US\$3.13/st, and pit slopes between 45-50 degrees;
- 5. Mineral resources are reported using an internal gold cut off grade of 0.003 oz/st Au for blocks flagged as Argillic altered or as unaltered and a cutoff of 0.004 oz/st Au for blocks flagged as Silicic altered.; and,
- 6. Numbers in the table have been rounded to reflect the accuracy of the estimate and may not sum due to rounding.



Technical Information for the USA based Mineral Resource disclosure

Please also see the following technical reports for further information on the Pan, Gold Rock and Golden Eagle mineral properties, which includes information concerning associated QA/QC and data verification matters, the key assumptions, parameters and methods used by Fiore Gold Ltd. to estimate mineral reserves and mineral resources, and for a detailed description of known legal, political, environmental, and other risks that could materially affect the Pan, Gold Rock and Golden Eagle properties and the potential development of the Company's mineral reserves and resources:

- The amended technical report on the Pan Project prepared by Michael Dufresne, P.Geol., P.Geo., Justin Smith, P.E., RM-SME., Deepak Malhotra, RM-SME, Valerie Sawyer, RM-SME, Fredy Henriquez, MSc., RM-SME, and Michael lannacchione, P.E. entitled "NI 43-101 Updated Technical Report on Resources and Reserves Pan Gold Project White Pine County, Nevada" dated as of January 22, 2021, with an amended date of September 8, 2021, and an effective date of December 23, 2020; (the "Pan Technical Report");
- The amended technical report titled "Amended Technical Report on the Preliminary Economic Assessment of the Gold Rock Project, White Pine County, Nevada, USA" prepared by Michael B. Dufresne, M.Sc., P.Geol., P.Geo., Sam J. Shoemaker, Jr. B.S., SME Registered Member and Steven J. Nicholls, BA.Sc. (Geology), MAIG dated April 30, 2020, with an amended date of September 3, 2021, and an effective date of March 31, 2020; (the "Gold Rock Technical Report"); and
- The amended technical report titled "Mineral Resource Estimate NI 43-101 Golden Eagle Project" prepared by Dr. Todd Harvey, QP, Dr. Hamid Samari, QP and Terre Lane, QP, issued on May 19, 2020 with a revised and amended date of September 24, 2021, and an effective date of March 31, 2020; (the "Golden Eagle Technical Report", together with the Pan Technical Report and the Gold Rock Technical Report, the "Fiore Technical Reports").

Technical Information on the Company's material mineral properties

28

Please also see the following technical reports for further information on the Company's material mineral properties, which includes information concerning associated QA/QC and data verification matters, the key assumptions, parameters and methods used to estimate mineral reserves and mineral resources, and for a detailed description of known legal, political, environmental, and other risks that could materially affect the Company's material mineral reserves and resources:

- The technical report on the El Limon Complex prepared by Grant A. Malensek, M.Eng., P. Eng., José M. Texidor Carlsson, M.Sc., P. Geo., Hugo M. Miranda, M.Eng., MBA, SME (RM), Stephan R. Blaho, MBA, P.Eng., Andrew P. Hampton, M.Sc., P.Eng., and Luis Vasquez, M.Sc., P.Eng. of SLR Consulting (Canada) Limited entitled "NI 43-101 Technical Report on the El Limón Complex, León and Chinadego Departments" dated March 31, 2021 and effective December 31, 2020 (the "El Limon Technical Report");
- The technical report on the La Libertad Complex prepared by Grant A. Malensek, M.Eng., P. Eng., José M. Texidor Carlsson, M.Sc., P. Geo., Hugo M. Miranda, M.Eng., MBA, SME (RM), Stephan R. Blaho, MBA, P.Eng., Andrew P. Hampton, M.Sc., P.Eng., and Luis Vasquez, M.Sc., P.Eng. of SLR Consulting (Canada) Limited, Todd McCracken, P.Geo, of BBA E&C Inc. and Shane Ghouralal, MBA, P.Eng. and Isabelle Larouche, P.Eng of WSP Canada Inc. entitled "NI 43-101 Technical Report on the La Libertad Mine, Chontales Department, Nicaragua" dated March 31, 2021 and effective December 31, 2020 (the "La Libertad Technical Report");
- Pavon Project Resources Estimation dated Jan 9, 2020 effective Nov. 12, 2019 (the "Pavon Technical Report"); and
- lamgold Corporation and Calibre Mining Corp. Technical Report on the Easter Borosi Project, Nicaragua dated May 11, 2018 (the "Eastern Borosi Technical Report", together with the El Limon Technical Report, the La Libertad Technical Report and the Pavon Technical Report, the "Company Technical Reports").
- Resource Estimates for Cerro Aeropuerto are detailed in the technical report titled 'NI 43-101 Technical Report and Resource Estimation of the Cerro Aeropuerto and La Luna Deposits, Borosi Concessions, Nicaragua' by Todd McCracken, dated April 11, 2011
- Resource Estimates for the Primavera project are detailed in the NI 43-101 Technical Report titled 'Primavera Project 'by Todd McCracken, dated January 31, 2017



29

Cautionary Note to U.S. Investors Concerning Estimates of Mineral Reserves and Resources

This presentation has been prepared in accordance with the requirements of Canadian securities laws, which differ from the requirements of U.S. securities laws. Unless otherwise indicated, all mineral reserve and mineral resource estimates included in this presentation have been prepared in accordance with NI 43-101 and the Canadian Institute of Mining, Metallurgy and Petroleum classification system. NI 43-101 is a rule developed by the Canadian Securities Administrators that establishes standards for all public disclosure an issuer makes of scientific and technical information concerning mineral projects. Canadian public disclosure standards, including NI 43-101, differ significantly from the requirements of the United States Securities and Exchange Commission (the "SEC"), and information concerning mineralization, deposits, mineral resource information contained or referred to herein may not be comparable to similar information disclosed by U.S. companies. In particular, and without limiting the generality of the foregoing, this presentation uses the terms "measured mineral resources", "indicated mineral resources", "inferred mineral resource estimate". U.S. investors are advised that, while such terms are recognized and required by Canadian securities laws, the SEC has not recognized them. The requirements of NI 43-101 for identification of "reserves" are not the same as those of the SEC, and mineral reserves reported by the Company or Fiore, as applicable, in compliance with NI 43-101 may not qualify as "reserves" under SEC standards. Under U.S. investors are cationed not to assume that any part of a "measured resource" or "indicated resource" will ever be converted into a "reserve". U.S. investors should also understand that "inferred resources" have a great amount of uncertainty as to their existence and great uncertainty as to their economic and legal feasibility. It cannot be assumed that all or any part of "inferred resources" exist, are economically or legally mineable or will ever be upgraded to a hi





Non-IFRS Measures

This presentation refers to various non-IFRS measures, such as "AISC", "total cash costs per ounce sold", "average realized price per ounce sold" and "free cash flow". These measures do not have a standardized meaning prescribed by IFRS as an indicator of performance, and may differ from methods used by other companies. Please also see the Company's MD&Afor the year ended December 31, 2021 for a discussion of non-IFRS measures and reconciliations, which information is incorporated by reference herein and which is available under the Company's profile on SEDAR at www.sedar.com. The non-IFRS measures are intended to provide additional information and should not be considered in isolation or as a substitute for measures of performance prepared in accordance with IFRS.

All-In Sustaining Costs per Ounce of Gold Sold ("AISC")

AISC is a performance measure that reflects the expenditures that are required to produce an ounce of gold from current operations. While there is no standardized meaning of the measure across the industry, the Company's definition is derived from the definition, as set out by the World Gold Council in its guidance dated June 27, 2013 and November 16, 2018, respectively. The World Gold Council is a non-regulatory, non-profit organization established in 1987 whose members include global senior mining companies. The Company believes that this measure is useful to external users in assessing operating performance and the ability to generate free cash flow from operations. The Company defines AISC as the sum of Total Cash Costs (per below), sustaining capital (capital required to maintain current operations at existing production levels), capital lease repayments, corporate general and administrative expenses, exploration expenditures designed to increase resource confidence at producing mines, amortization of asset retirement costs and rehabilitation accretion related to current operations. AISC excludes capital expenditures for significant improvements at existing operations deemed to be expansionary in nature, exploration and evaluation related to resource growth, rehabilitation accretion not related to current operations, financing costs, debt repayments, and taxes. Total AISC is divided by gold ounces sold to arrive at a per ounce figure.

Total cash costs per ounce of gold

Total cash costs include mine site operating costs such as mining, processing and local administrative costs (including stock-based compensation related to mine operations), royalties, production taxes, mine standby costs and current inventory write downs, if any. Production costs are exclusive of depreciation and depletion, reclamation, capital and exploration costs. Total cash costs per gold ounce are net of by-product silver sales and are divided by gold ounces sold to arrive at a per ounce figure.

Average Realized Price per Ounce Sold

30

Average realized price per ounce sold is a common performance measure that does not have any standardized meaning. The most drectly comparable measure prepared in accordance with IFRS is revenue from gold sales.

Free Cash Flow

Free cash flow is a non-IFRS financial performance measure that does not have any standardized meaning under IFRS and therefore may not be comparable to similar measures presented by other issuers. The Company defines "free cash flow" as cash generated from operations and proceeds of sale of other assets less capital expenditures on mining interests, lease payments, settlement of non-current derivative financial liabilities. The Company believes this non-IFRS financial performance measure provides further transparency and assists analysts, investors and other stakeholders of the Company in assessing the Company's ability to generate cash flow from current operations. "Free cash flow" is intended to provide additional information only and should not be considered in isolation or as a substitute for measures of performance prepared in accordance with IFRS. This measure is not necessarily indicative of operating profit or cash flows from operations as determined under IFRS.

Readers should refer to the "Non-IFRS Measures" section of the Company's Management's Discussion and Analysis for the period ended December 31, 2021, available at www.sedar.com, for a further discussion of AISC, total cash costs per ounce of gold sold and average realized price per ounce sold, along with reconciliations to the most directly comparable IFRS measures.

