

**Multi-Asset** Gold Production

**Value Opportunity** 

### **Delivering On Commitments**

Q1 2021 Results Conference Call May 4, 2021

### **Notes to Investors**

Certain information set forth in this presentation contains 'forward-looking information' and "forward-looking statements' within the meaning of Canadian and United States securities laws, including: the Company's multi-year outlook, forecasts, or estimates relating to the Libertad Complex Preliminary Economic Assessment or the Limon Complex. Forward-looking statements are statements that are not historical facts and are generally, although not always, identified by words such as "expect", "plan", "anticipate", "project", "intend", "seek", "target", "potential", "schedule", "forecast", "budget", "estimate", "intend" or "believe" and similar expressions or their negative connotations, or that events or conditions "will", "would", "may", "could", "sweek", "target", "potential", "schedule", "forecast", "budget", "estimate", "intend" or "believe" and similar expressions or their negative connotations, or that events or conditions "will", "would", "may", "could", "sweek", "target", "potential", "steekedule", "forecast", "budget", "estimate", "intend" or "believe" and similar expressions or their negative connotations, or that events or conditions "will", "would", "may", "could", "sweek", "target", "potential", "steekedule", "forecast", "budget", "estimates, "intend" or "believe" and similar expressions or the assessment or the Limon Complex. Forward-looking statements are based on the opinions and estimates of management as of the date such statements are based on the opinions and estimates (DVID-19 pandemic; the impact of COVID-19 on our workforce, suppliers and other essential resources and what effect those impacts, if they occur, would have on our business; the volatility of metal prices; changes in tax laws; the dangers inherent in exploration, development plans and costs differing materially from the Company's expectations; the ability to obtain and maintain any nece ssary permits, consents or authorizations required for mining activities; the current ongoing instability in Nicaragua and the ramifications ther

Forward-looking statements are neither historical facts nor assurances of future performance. Instead Calibre's forward-looking statements are based on the applicable assumptions and factors management considers reasonable as of the date hereof, based on the information available to management at such time. These assumptions and factors include, but are not limited to, assumptions and factors related to Calibre's ability to carry on current and future operations, including: development and exploration activities; the timing, extent, duration and economic viability of such operations, including any mineral resources or reserves identified thereby; the accuracy and reliability of estimates, projections, forecasts, studies and assessments; the availability and cost of inputs; the price and market for outputs, including gold; the timely receipt of necessary approvals or permits; the ability to meet current and future obligations; the ability to obtain timely financing on reasonable terms when required; the current and future social, economic and political conditions; and other assumptions and factors generally associated with the mining industry. Calibre's forward-looking statements are based on the opinions and estimates of managements will prove to be accurate, and actual results, performance or achievements or oral, if circumstances or management's beliefs, expectations or opinions should change other than as required by applicable securities laws. There can be no assurance that forward-looking statements will prove to be accurate, and actual results, performance or achievements could differ materially from those expressed in, or implied by, these forward-looking statements. Accordingly, no assurance can be given that any events anticipated by the forward-looking statements will transpire or occur, or if any of the do, what benefits or liabilities Calibre will derive thereform. For the reasons set forth above, undue reliance should not be placed on forward-looking statements.

Currency - All amounts are presented in US dollars ("\$") unless otherwise stated.

2



# **Q1 2021 Highlights**

#### **Operating Performance**

- ▲ Consolidated Gold Production of 45,452 ounces
- ▲ Total Cash Cost ("TCC") of \$979 per ounce<sup>2</sup>
- ▲ All-in Sustaining Cost ("AISC") of \$1,095 per ounce<sup>2</sup>
- ▲ Operating Cashflow of \$25.5 million (OCFPS of \$0.08/sh)
- ▲ Net Income of \$16.6 million (Basic EPS of \$0.05/sh)
- ▲ Cash on Hand of \$58.2 million

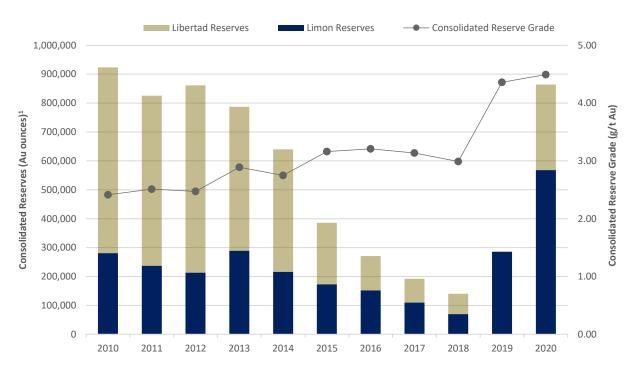
### **Responsible Production Growth: "Hub-and-Spoke"**

- A Pavon Norte: "Permit to Plant" within 18 months, ore delivery to Libertad in January
- ▲ Pavon: Positive Pre-Feasibility Study averaging 47 koz per year over four years
- ▲ Eastern Borosi: Advancing the next "Mining Spoke"

### 80km Exploration Drill Program Commenced

- ▲ Two 2020 near mill discoveries resulted in new Mineral Resources
  - A Panteon: Indicated 68koz at 8.4 g/t Au<sup>1</sup>, Inferred 11koz at 5.7 g/t Au<sup>1</sup>
  - ▲ Atravesada: Indicated 34koz at 6.2 g/t Au<sup>1</sup> Inferred 44koz at 6.3 g/t Au<sup>1</sup>

### Mineral Reserves Increased by >200% to 864,000 ounces in 2020<sup>1</sup>





1. B2Gold AIF 2010-2019 available on sedar.com and Calibre Mining year-end 2020 News Release dated March 29, 2021. Calibre AIF 2020, available on sedar.com March 31, 2021 along with updated Technical Reports for El Limon and La Libertad 2. This is a Non-IFRS Financial Performance Measure; see definitions under Disclosure; Calibre MD&A December 31, 2020 filed on sedar.com.

CALIBRE MINING CORP | TSX:CXB

### **Eastern Borosi District**

#### **Eastern Borosi District**

- ▲ 100% Owned 176 km<sup>2</sup> land package
- ▲ Current 700koz Inferred Resource at 4.93 g/t Au<sup>1</sup>
- ▲ Significant resource growth potential, exploration drilling to commence in Q3

#### Potential "Mining Spoke" at Guapinol / Vancouver & Riscos

- ▲ Combined Inferred Resource
  - ▲ 515koz of gold at 8.15 g/t Au<sup>1</sup>
  - ▲ 4.4Moz of silver at 69 g/t Ag<sup>1</sup>
- ▲ Significant progress made during Q1 to acquire surface land rights
- ▲ Initiated infill, geotechnical, metallurgical and environmental baseline studies
- ▲ 2.2 Mtpa Processing "Hub" at Libertad which is currently <50% utilized





MINING COP

1. See disclosure and resources and reserve slides in this presentation for further details. Updated resources and reserves are as of December 31, 2020 see news release dated March 29, 2021 on sedar.com or Calibremining.com

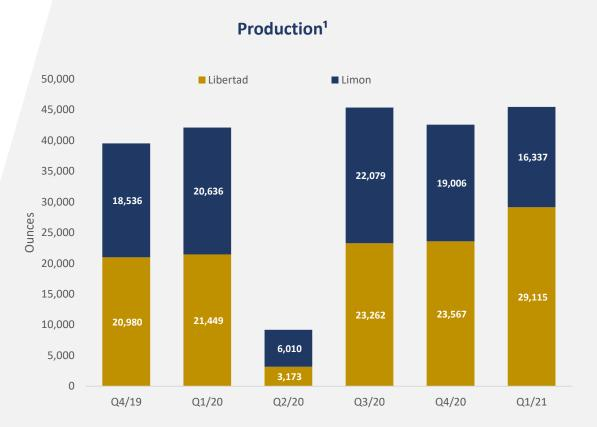
# **Q1 2021 Operating Results**

Surface Mining	Q1 2021	Q4 2020	Q1 2020
Ore mined (t)	390,614	457,183	557,664
Ore mined grade (g/t Au)	3.32	3.08	2.57
Waste mined (t)	4,475,807	3,767,127	5,540,548
Underground Mining			
Ore mined (t)	95,040	71,029	29,920
Ore mined grade (g/t Au)	3.69	3.57	3.87
Processing			
Ore milled (t)	419,340	501,228	524,100
Grade (g/t Au)	3.54	2.81	2.54
Au recovery (%)	91.3%	90.9%	91.8%
Gold production (ounces)	45,452	42,573	42,085

- ▲ Increasing production with higher grades
- A Pavon Norte added as a "Mining Spoke"

5

- ▲ Ore delivery to Libertad: ~985tpd from Limon, ~350tpd from Pavon Norte
- ▲ Panteon high-grade underground production commenced in Q2
- ▲ Atravesada underground development commenced in Q2
- ▲ ~25% reduction in unit power costs; 2021 vs 2020



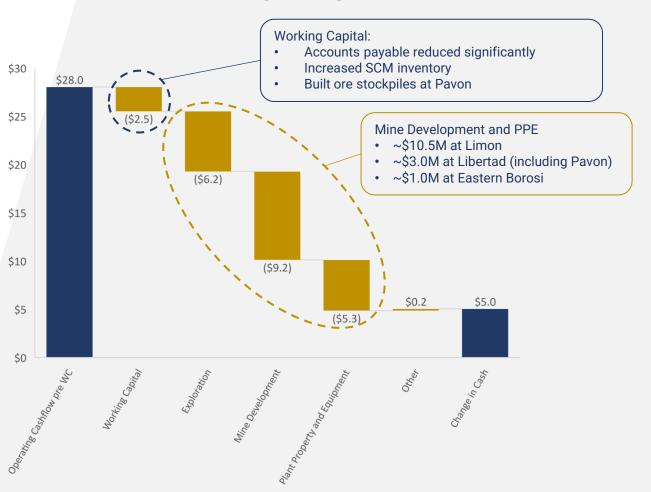
## **Q1 2021 Financial Results**

	Q1 2021	Q4 2020	Q1 2020
Gold Ounces Produced (oz)	45,452	42,573	42,085
Gold Ounces Sold (oz)	45,882	42,335	38,755
\$'000s except per ounce and per share amounts			
Revenue	\$82,034	\$79,677	\$61,370
Net income	\$16,645	\$23,255	\$12,640
Net income per share (basic)	\$0.05	\$0.07	\$0.04
Net cash provided by operating activities	\$25,522	\$28,736	\$20,354
Average Realized Gold Price (\$/oz)	\$1,788	\$1,882	\$1,584
Total Cash Costs (\$/oz) <sup>1</sup>	\$979	\$940	\$897
AISC (\$/oz) <sup>1</sup>	\$1,095	\$1,051	\$1,038

▲ \$58.2 million cash on hand

6

▲ Debt-free / unhedged



**Investing in Organic Growth** 

# **Three-Pronged Exploration Strategy**

#### **Generative Exploration: 9 km**

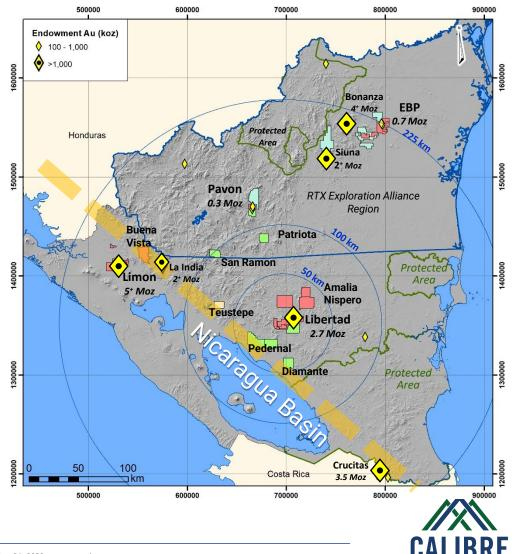
- ▲ Discovering the next multi-million ounce gold district
- ▲ Four new concessions (645 km<sup>2</sup>) staked along regional gold belt
  - ▲ >10Moz regional trend including Limon and Libertad

#### Growing Emerging Districts: 38 km

- A Pavon: 200 koz Reserve at 4.86 g/t Au<sup>1</sup> with 2 rigs focused on resource expansion drilling
- ▲ Eastern Borosi: 700 koz Inferred Resource at 4.93 g/t Au<sup>1</sup>, 6 rigs drilling

#### Near Mill Reserve & Resource Growth: 35 km

- ▲ Two 2020 discoveries resulted in new Mineral Resources
  - A Panteon: Indicated 68koz at 8.4 g/t Au<sup>1</sup>, Inferred 11koz at 5.7 g/t Au<sup>1</sup>
  - ▲ Atravesada: Indicated 34koz at 6.2 g/t Au<sup>1</sup> Inferred 44koz at 6.3 g/t Au<sup>1</sup>
- ▲ Multiple Opportunities:
  - ▲ 3 rigs at Limon: Panteon, Atravesada, Limon Open Pits
  - ▲ 4 rigs at Libertad: Cosmotillo-Volcan, Rosario, Tranca, Amalia-Espinoza
- Amalia: 4 new vein systems discovered in H2/2020, drilling underway



CALIBRE MINING CORP | TSX:CXB

1. See disclosure and resources and reserve slides in this presentation for further details. Updated resources and reserves are as of December 31, 2020 see news release dated March 29, 2021 on sedar.com or Calibremining.com

# **Well-Positioned for Growth**

#### Deliver on commitments to all stakeholders

- ▲ Continue to work closely with host communities, government and business partners
- ▲ Inaugural Annual Sustainability Report to be released in Q2

#### Strong balance sheet with \$58.2 million cash, no debt and unhedged

- ▲ Strong operating cashflow
- ▲ Reinvesting for organic growth

#### Significant near-mine and regional exploration opportunities

▲ >80,000m of drilling in 2021

#### **Rio Tinto funded exploration underway**

▲ Large, bulk tonnage copper and copper-gold porphyry systems targeted







TSX: CXB OTCQX: CXBMF

# Thank You

For more information **Ryan King** rking@calibremining.com

Chris Tonkin ctonkin@calibremining.com



TSX: CXB OTCQX: CXBMF

# Appendix

# **2021 Business Outlook**

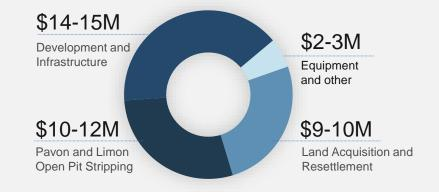
Description	Consolidated
Gold Production (ounces)	170,000 - 180,000
Total Cash Costs (\$/ounce) <sup>1</sup>	\$950 - \$1,050
Effective Tax Rate (%)	30% - 35%
AISC (\$/ounce) <sup>1</sup>	\$1,040 - \$1,140
Growth Capital (\$ million)	\$35 - \$40
Exploration (\$ million)	\$14 - \$17
G&A (\$ million)	\$7 - \$8

▲ 30% increase in production over 2020

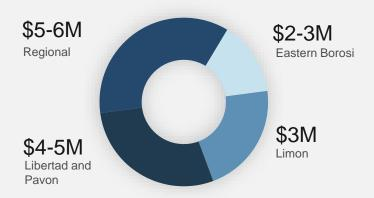
11

- ▲ Strong operating cash flows
- Reinvesting into the business, establishing a foundation for higher production at lower costs

### **2021 Growth Capital**



### **2021 Exploration Capital**





### **Platform for Growth**

### Mineral Reserves Increased by >200% to 864,000 ounces in 2020

#### **Significant History**

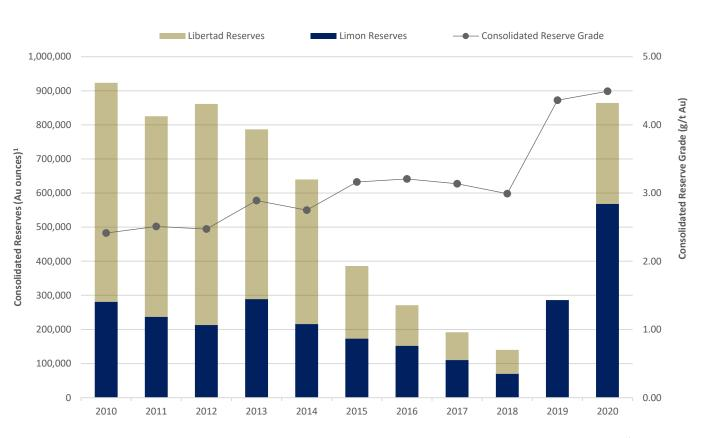
▲ Two independent operations delivered >5.5 Moz of past production

#### **Integrating the Assets**

- ▲ Calibre has demonstrated six quarters of production
- ▲ Debottlenecking operations and de-orphaning satellite deposits
- ▲ Libertad: "forecast to close" in 2020 to five years of processing life
- ▲ Developed Pavon Norte: 'Permit to Plant' in less than 18 months
- ▲ New discoveries at Atravesada and Panteon

12

▲ Advancing the Eastern Borosi District as the next "Mining Spoke"





1. B2Gold AIF 2010-2019 available on sedar.com and Calibre Mining year-end 2020 News Release dated March 29, 2021. Calibre AIF 2020, will be available on sedar.com March 31, 2021 along with updated Technical Reports for EI Limon and La Libertad

- on sequal continuing of 1, 2021 along with updated reformed Reports for el Limberad See Caliberning, com news release dated March 16, 2021, an updated NI 43-101 Liberad Technical Report will be filed on March 31, 2021
- CALIBRE MINING CORP | TSX:CXB

Transporting Ore to the Libertad Mill

13

Esinsa



# ESG: Foundational To How We "Do Mining"

- ▲ B2Gold Left Calibre a "World-Class" Foundation
- ▲ Key Social Investments Include
  - Education (scholarships), Health (water systems), Livelihood (sewing, small miners assistance), Social Infrastructure (road improvements and community centers)
- ▲ Community Investment in 2020
  - Health (water system expansion and improvements, medical equipment donations), Education (University scholarship programs), Livelihoods (alternative sustainable activities)
- ▲ Recycled Water Utilized in Mills (up to 100% depending on season)
- ▲ Wildlife Refuge Established in Santo Domingo
- ▲ Ground-breaking Self-Sustainable Post-Mining Land Use
  - Around and in the community of Santo Domingo with CEN (local NGO)
  - · Planting and farming bamboo and dragon fruit
  - Establishing beehives for bio-diversification benefits and commercialization (honey)



### Summary of Mineral Reserves and Resources (West Nicaragua)

December 31 2020

Producing & Advanced Exploration Properties

15

Mineral Reserves – Dec 31, 2020	Category	Tonnage	Grade	Grade	Contained Au	Contained Ag
		(kt)	(g/t Au)	(g/t Ag)	(koz)	(koz)
Limon UG	Probable	617	5.14	8.25	102	164
Limon OP	Probable	3,389	4.24	1.22	462	133
Limon Stockpile	Probable	29	3.82	0	4	0
Sub-total Limon	Probable	4,036	4.38	2.29	568	297
		,		-		-
Libertad UG	Probable	477	3.92	20.00	60	307
Libertad OP Sources	Probable	1,420	4.80	11.29	219	515
Libertad Stockpile	Probable	55	9.30	0	16	0
Sub-total Libertad	Probable	1,952	4.71	13.08	296	822
	TOSUSIC	1,552	4.71	13.00	250	011
Total Mineral Reserves	Probable	5,988	4.49	5.81	864	1,119
		_				
Mineral Resources – Dec 31, 2020	Category	Tonnage (kt)	Grade (g/t Au)	Grade (g/t Ag)	Contained Au (koz)	Contained Ag (koz)
imon UG	Indicated	(KL) 1,475	(g/t Au) 5.46	(g/t Ag) 5.40	(KOZ) 259	256
imon OP	Indicated	4,393	4.45	1.57	628	222
imon Stockpile	Indicated	29	3.82		4	
Tailings	Indicated	7,329	1.12		263	
Sub-total Limon	Indicated	13,226	2.71	1.12	1,154	478
Libertad UG	Indicated	421	5.72	28.15	77	381
ibertad OP Sources	Indicated	2,012	4.41	12.57	285	813
ibertad Stockpile	Indicated	55	9.30		16	
Sub-total Libertad	Indicated	2,488	4.74	14.93	378	1,194
Total Mineral Resources	Indicated	15,714	3.03	3.31	1,532	1,672
Limon UG	Inferred	1,149	5.22	3.90	193	144
Limon OP	Inferred	260	4.07	0.84	34	7
Sub-total Limon	Inferred	1,409	5.01	3.33	227	151
ibertad UG	Inferred	1,585	5.40	13.44	275	685
Libertad OP Sources	Inferred	1,246	2.77	5.37	111	215
Sub-total Libertad	Inferred	2,831	4.24	9.89	386	900
	Information	4240	4.50	7.74	C12	1.054
Total Mineral Resources	Inferred	4240	4.50	7.71	613	1,051



### **MRMR Notes (West Nicaragua)**

#### Additional Notes for Mineral Reserves and Resources page:

#### Note 2 - Limon Mineral Reserve Notes

- 1. CIM (2014) definitions were followed for Mineral Reserves and rounded and reported in dry tonnes.
- 2. Underground Mineral Reserves are estimated at fully costed and incremental cut-off grades of 3.3 g/t Au and 2.2 g/t Au, respectively, for Santa Pancha 1; 3.5 g/t Au and 2.2 g/t Au, respectively, for Panteon; and 2.6 g/t Au and 1.8 g/t Au, respectively, for Veta Nueva.
- 3. Open pit Mineral Reserves are estimated at a cut-off grade of 1.24 g/t Au, and incorporate estimates of dilution and mining losses.
- 4. Mineral Reserves are estimated using an average long-term gold price of US\$1,400 per ounce.
- 5. A minimum mining width of 1.5 m was used for underground Mineral Reserves.
- Bulk density varies between 2.30 t/m<sup>3</sup> and 2.41 t/m<sup>3</sup> for all open pit Mineral Reserves; Bulk density varies between 2.47 t/m<sup>3</sup> to 2.50 t/m<sup>3</sup> for all underground Mineral Reserves.
- 7. A mining extraction factor of 95% was applied to the underground stopes. Where required a pillar factor was also applied for sill or crown pillar. A 100% extraction factor was assumed for development.

#### Note 3 - Libertad Mineral Reserve Notes

16

- 1. CIM (2014) definitions were followed for Mineral Reserves and rounded and reported in dry tonnes.
- 2. Underground Mineral Reserves are estimated at fully costed and incremental cut-off grades of 3.05 g/t Au and 1.90 g/t Au, respectively, and incorporates 0.5 m dilution in both hanging wall and footwall.
- 3. Open pit Mineral Reserves are estimated at a cut-off grade of 1.50 g/t Au for Pavon Norte and Pavon Central, and incorporate estimates of dilution and mining losses.
- 4. Open pit Mineral Reserves are estimated at a cut-off grade of 0.92 g/t Au for Jabali Antena, and incorporate estimates of dilution and mining losses.
- 5. Mineral Reserves are estimated using an average long-term gold price of US\$1,400 per ounce.
- 6. A minimum mining width of 1.5 m was used for underground Mineral Reserves.
- Open pit and underground bulk density varies from 1.70 t/m3 to 2.61 t/m<sup>3</sup>; underground backfill density is 1.00 t/m<sup>3</sup>.
  - A mining extraction factor of 95% was applied to the underground stopes. Where required a pillar factor was also applied for sill or crown pillar. A 100% extraction factor was assumed for development.

#### Note 4 – Limon Mineral Resource Notes

- 1. Effective dates are December 31, 2020 for all El Limon deposits.
- 2. CIM (2014) definitions were followed for Mineral Resources and numbers may not add up due to rounding.
- 3. A cut-off grade of 1.15 g/t Au is used for Limon OP, 2.40 g/t for Limon UG, 3.05 g/t for SP1 UG, 2.25 g/t for SP2 UG, 2.41 g/t for Veta Nueva UG, 3.25 g/t for Panteon UG, 0.00 g/t for Tailings, and 2.60 g/t for Atravesada UG.
- 4. Reporting shapes were used for reporting Limon UG, SP1 UG, Veta Nueva UG, Panteon UG, and Atravesada UG.
- 5. Mineral Resources are estimated using a long-term gold price of US\$1,500/oz Au in all deposits.
- 6. Bulk density varies between  $2.30 \text{ t/m}^3$  and  $2.50 \text{ t/m}^3$ .
- 7. Mineral Resources that are not Mineral Reserves do not have demonstrated economic viability.
- 8. Mineral Resources are inclusive of Mineral Reserves.

#### Note 5 – Libertad Mineral Resource Notes

- 1. Effective dates are December 31, 2020 for all La Libertad deposits except San Antonio OP, with an effective date of August 30, 2020. The Pavon estimate has an effective date of November 12, 2019.
- 2. CIM (2014) definitions were followed for Mineral Resources.
- 3. A cut-off grade of 0.85 g/t Au is used for Jabali Antena OP, 0.81 g/t for Rosario OP, 0.80 g/t for Socorro OP and San Antonio OP, 2.90 g/t for San Juan UG, San Diego UG and Mojon UG, and 2.84 g/t for Jabali West UG and Jabali East UG, and 1.17 g/t Au for Pavon.
- 4. Reporting shapes were used for reporting Jabali West UG.
- 5. Mineral Resources are estimated using a long-term gold price of US\$1,500/oz Au in all deposits except Pavón Sur, estimated using a long-term gold price of US\$1,400/oz Au.
- 6. Bulk density varies between  $1.70 \text{ t/m}^3$  and  $2.57 \text{ t/m}^3$ .
- 7. Mineral Resources that are not Mineral Reserves do not have demonstrated economic viability.
- 8. Mineral Resources are inclusive of Mineral Reserves.
- 9. Numbers may not add up due to rounding.



### **Summary of Mineral Reserves and Resources (East Nicaragua**)

#### **Exploration Properties – Eastern Nicaragua**

17

Mineral Resources <sup>1 2 4</sup>								
Deposit	Category	Tonnes (000s)	Grade (g/t Au)	Grade (g/t Ag)	Grade (% Cu)	Gold (000oz Au)	Silver (000oz Ag)	Copper (Mlbs Cu)
Rosita D JV	Indicated	2132	0.47	7.3	0.5	32	502	23
Total Indicated		2132	0.47	7.3	0.5	32	502	23
Primavera	Inferred	44,974	0.54	1.1	0.22	782	1,661	218
Cerro Aeropuerto	Inferred	6,052	3.64	16.2	-	708	3,145	-
Eastern Borosi Project	Inferred	4,418	4.93	80.0	-	701	11,360	-
Total Inferred		55,444	1.23	9.07	0.178	2,190	16,165	218

#### Notes:

1. CIM (2014) definitions were followed for classification of Mineral Resources. 2. Mineral Resources are estimated at a cut-off grade of 2.0 g/t AuEq for resources potentially mined by underground methods and 0.42 g/t AuEq for resources potentially mined by open-pit methods. 3. Mineral Resources and gold-equivalent cut-off grades were estimated using long-term gold prices of US\$1,500 per ounce and US\$23 per ounce of silver. Gold equivalent cut-off values were calculated using the formula: AuEq (g/t) = Au (g/t) + Ag (g/t) / (101.8) 4. A minimum mining width of 2.4 meters was used for underground and 3 metres for open-pits. 5. Bulk density is 2.65 t/m3 for Blag, East Dome. Riscos De Oro and La Luna. and 2.60 t/m3 for Guapinol and Vancouver. 6. East Dome is included in the Blag resource model and Vancouver is included in the Guapinol resource model. 7. Numbers may not add due to rounding. 8. Mineral Resources that are not Mineral Reserves do not have economic viability. 9. For further details refer to 'NI 43-101 Technical Report on the Eastern Borosi Project, Nicaragua' dated May 11, 2018.

### Summary Of Inferred Mineral Resources – As Of March 15, 2018 Eastern Borosi Project

Category	Category	Tonnage (000t)	Grade (g/t Au)	Grade (g/t Ag)	Contained Au (000oz)	Contained Ag (000oz)
Blag UG	Inferred	740	3.01	117	72	278
East Dome UG	Inferred	513	2.23	219	37	3,611
Riscos de Oro UG	Inferred	1,184	5.73	106	218	4,047
Guapinol UG	Inferred	612	12.74	12	251	243
Vancouver UG	Inferred	170	8.54	15	47	82
Total UG	Inferred	3,219	6.03	104	624	10,759
La Luna OP	Inferred	1,199	1.98	16	77	601
Total Eastern Borosi project	Inferred	4,418	4.93	80	701	11,360

Source: 1. Calibre Mining Resources and Reserves Technical Reports and December 31, 2019 Annual Information Form, see disclosure slides, for references to specific technical reports 2. Numbers may not add due to rounding 3. Calibre owns 33% of the Rosita D project and the Eastern Borosi Gold Project which are reflected in the resource estimation numbers presented. 4. Mineral resources that are not mineral reserves do not have demonstrated economic viability. Mineral resource estimates do not account for mineability, selectivity, mining loss and dilution, There is no certainty that inferred mineral resources will be converted to measured and indicated categories through further drilling or into mineral reserves once economic considerations are applied.



### Disclosure

### **Non-IFRS Measures**

Calibre Mining believes that investors use certain indicators to assess gold mining companies. The indicators are intended to provide additional information and should not be considered in isolation or as a substitute for measures of performance in accordance with the International Financial Reporting Standards.

#### Total cash costs per ounce of gold

Total cash costs include mine site operating costs such as mining, processing and local administrative costs (including stock-based compensation related to mine operations), royalties, production taxes, mine standby costs and current inventory write downs, if any. Production costs are exclusive of depreciation and depletion, reclamation, capital and exploration costs. Total cash costs per gold ounce are net of by-product silver sales and are divided by gold ounces sold to arrive at a per ounce figure.

#### All-In Sustaining Costs per Ounce of Gold Sold ("AISC")

AISC is a performance measure that reflects the expenditures that are required to produce an ounce of gold from current operations. While there is no standardized meaning of the measure across the industry, the Company's definition is derived from the definition, as set out by the World Gold Council in its guidance dated June 27, 2013 and November 16, 2018, respectively. The World Gold Council is a non-regulatory, non-profit organization established in 1987 whose members include global senior mining companies. The Company believes that this measure is useful to external users in assessing operating performance and the ability to generate free cash flow from operations.

Calibre defines AISC as the sum of Total Cash Costs (per above), sustaining capital (capital required to maintain current operations at existing production levels), capital lease repayments, corporate general and administrative expenses, exploration expenditures designed to increase resource confidence at producing mines, amortization of asset retirement costs and rehabilitation accretion related to current operations. AISC excludes capital expenditures for significant improvements at existing operations deemed to be expansionary in nature, exploration and evaluation related to resource growth, rehabilitation accretion not related to current operations, financing costs, debt repayments, and taxes. Total AISC is divided by gold ounces sold to arrive at a per ounce figure.

#### Average Realized Price per Ounce Sold

18

Average realized price per ounce sold is a common performance measure that does not have any standardized meaning. The most directly comparable measure prepared in accordance with IFRS is revenue from gold sales



# **Disclosure** (cont'd)

#### **Additional Information**

Notes for Summary of Mineral Reserves and Resources page: For information regarding the most recent mineral resource and reserve estimates please review the year ended December 31, 2019 Annual Information Form filed on sedar. For all additional technical information please see the technical reports titled: Calibre Mining Corp. Technical Report on the El Limon Mine, Leon and Chinandego Departments, Nicaragua dated Aug 30, 2019 effective June 30, 2019, Calibre Mining Corp. Technical Report on the La Libertad Mine, Chontales Department Nicaragua dated Aug 30, 2019 effective June 30, 2019, Pavon Project Resources Estimation dated Jan 9, 2020 effective Nov. 12, 2019, IAMGOLD CORPORATION AND CALIBRE MINING CORP. TECHNICAL REPORT ON THE EASTERN BOROSI PROJECT, NICARAGUA DATED MAY 11, 2018, PRIMAVERA PROJECT RESOURCE ESTIMATE dated Jan 31, 2017, Calibre Mining NI 43-101 Technical Report and Resource Estimation on the Cerro Aeuropeurto and La Luna Deposits, Borosi Concessions, Nicaragua dated April 11, 2011 (collectively, the "Technical Reports").

Notice to U.S. Investors: Information concerning the properties and operations referred to herein, and in certain publicly available disclosure filed on SEDAR by each company, uses terms that comply with reporting standards in Canada. In particular, certain estimates of mineralized material are made in accordance with Canadian National Instrument 43-101 – *Standards of Disclosure for Mineral Projects* ("NI 43-101"), under guidelines set out in the CIM Standards on Mineral Resources and Mineral Reserves adopted by the CIM Council on May 10, 2014.

NI 43-101 is a rule developed by the Canadian Securities Administrators that establishes standards for all public disclosure an issuer makes of scientific and technical information concerning mineral projects.

Unless otherwise indicated, all reserve and resource estimates referred to herein or publicly available on SEDAR have been prepared in accordance with NI 43-101. These NI 43-101 standards differ significantly from the requirements of the SEC, and such resource information may not be comparable to similar information disclosed by U.S. companies. For example, while the terms "mineral resource", "measured resource", "indicated resource" and "inferred resource" are recognized and required by Canadian regulations, they are not recognized by the SEC. It cannot be assumed that any part of the mineral deposits in these categories will ever be upgraded to a higher category. These terms have a great amount of uncertainty as to their existence, and great uncertainty as to their economic and legal feasibility. It cannot be assumed that any part of an inferred resource exists. In accordance with Canadian rules, estimates of "inferred resources" cannot form the basis of feasibility or pre-feasibility studies. In addition, under the requirements of the SEC, mineralization may not be classified as a "reserve" unless the determination has been made that the mineralization could be economically and legally produced or extracted at the time the reserve determination is made. Finally, disclosure of contained ounces is permitted disclosure under Canadian regulations, however, the SEC normally only permits issuers to report resources as in place tonnage and grade without reference to unit measures.

#### **Qualified Person**

19

Darren Hall, MAusIMM, President & CEO for Calibre Mining is the Qualified Person as set out under NI 43-101 has reviewed and approved the scientific and technical information in this corporate presentation. Detailed descriptions, results and analysis of drilling, sampling and analytical procedures, QA/QC programs and resource and reserve estimation methodology can be found in the Technical Reports.

